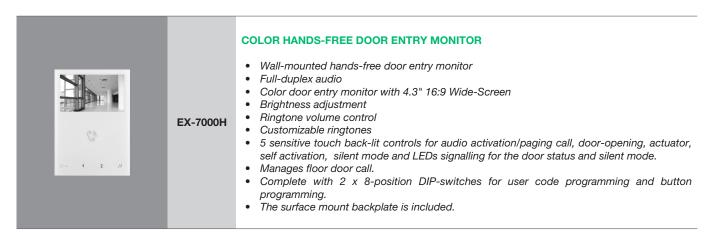
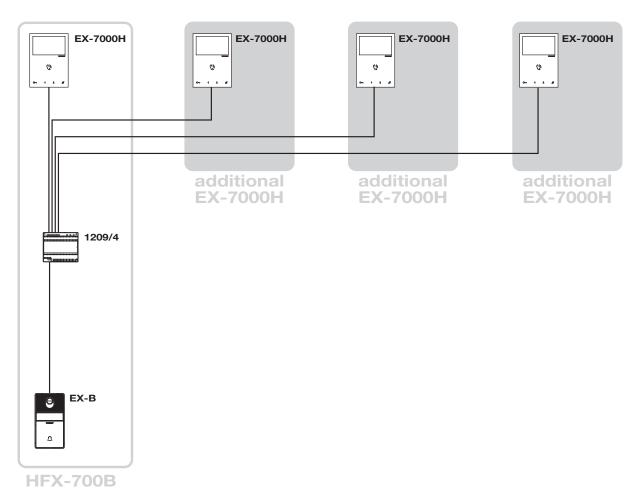
# TECH SHEET Expansion Door entry monitor - **EX-7000H**

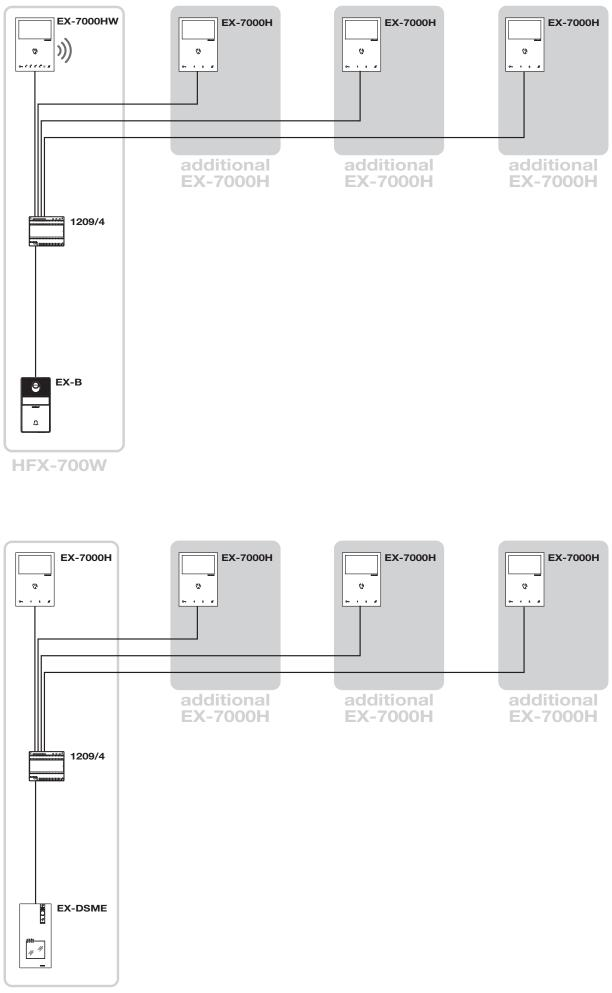


#### The EX-7000H is the Additional Internal Unit for Single-User Kits HFX-700B, HFX-700W, HFX-7000M, HFX-7000MW



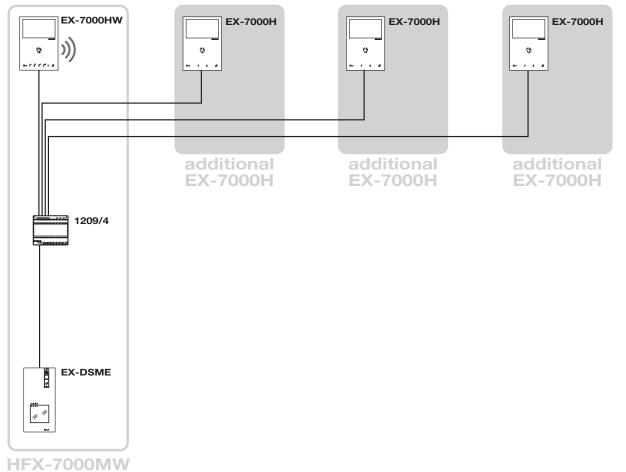
### MAXIMUM EXPANSION INTERNAL UNITS FOR KITS





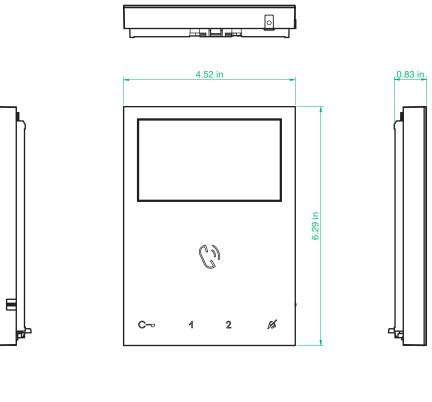
**HFX-7000M** 

## 

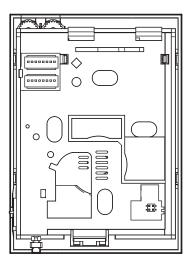


#### SPECIFICATIONS ART. EX-7000H

DIMENSIONS (WITH BRACKET)	
Width	4.52 in
Height	6.29 in
Depth	0.83 in
Weight	21 oz
HARDWARE	
Removable terminals	Yes
Buttons	5
Display size (inches)	4.3"
B/W or color display	COLOR
Display resolution (H x V)	480x272 pixel
Type of display	LCD
LCD Ratio	16:9 Wide-screen Format
ENVIROMENTAL	
Operating Temperature	Class B1 normal range indoor 41° F /104° F (5°C / 40°C)
ELECTRICAL SPECIFICATIONS	
Maximum current absorption (mA)	240
Power consumption	10 W MAX
OTHER INFO	
	Sensitive Touch technology
	Surface mounted only
FUNCTIONS	
	Lock-release key function
	Silent mode (Privacy) Floor door call function
	Actuator control function
	Privacy conversation function
	Intercom function (Auto Timer intercom= 300 sec)
	Paging function
	Self activation Full Duplex hands-free function
	Automatic answer mode
	Display brightness control
	Loudspeaker volume control
	Ringtone volume control
	Customizable ringtone







CERTIFIED MANAGEMENT SYSTEMS

ISO 14001





W W W . C O M e l i t g r O u p . C O M Via Don Arrigoni, 5 - 24020 Rovetta (BG) - Italy

