

## **MDM Series Paging Amplifier**

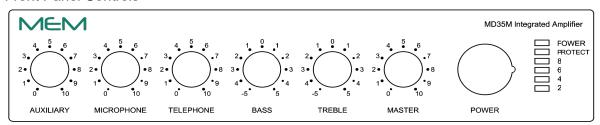
**Provided by Aiphone** 

### MD35M (35W), MD60M (60W), MD120M (120W)

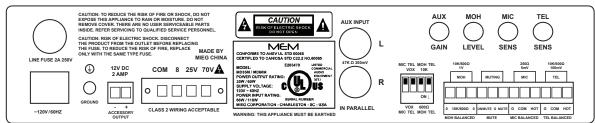
#### - Supplemental Wiring Instructions for connecting with Aiphone Systems -

Aiphone offers amplifiers to provide paging and other features for many of our systems. These amplifiers are manufactured by MIEG Corporation and are available in 35W, 60W, and 120W sizes. This supplemental instruction manual includes wiring diagrams for applications with Aiphone systems. See the included MDM Installation and Operation Manual for complete information on switch settings and adjustments.

#### Front Panel Controls



#### Rear Panel Inputs - Outputs



MODEL WATTAGE

MD35M 35 Watts
MD60M 60 Watts
MD120M 120 Watts

INPUTS OUTPUTS

Mic (250 $\Omega$ , 5mV) Speaker Output (8 $\Omega$ , 25V, 70V) Telephone (600 $\Omega$ /10k $\Omega$ , 100mV) MOH Balanced Output Aux (47k $\Omega$ , 300mV)

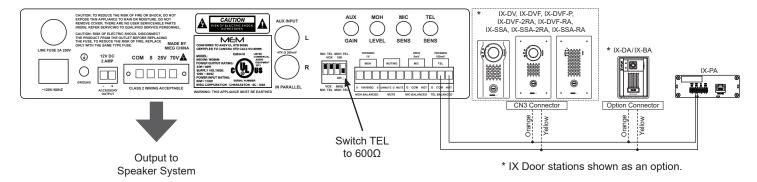
Some Aiphone systems require separate adaptors for adding paging to the system. Match the appropriate paging adaptor with the system being used. Choose the amplifier based on output requirements for your application.

# PAGING ADAPTOR SERIES IX-PA IX AXW-PA1 AX BA-1 LEM, LEF, IX-1AS, IX-10AS MC-A/A MC-60/4A PD-1 TD-H PD-2 (w/Talkback) TD-H

#### WIRING DIAGRAM

MDM Series Amps with IX Series (IX door stations and IX-PA):

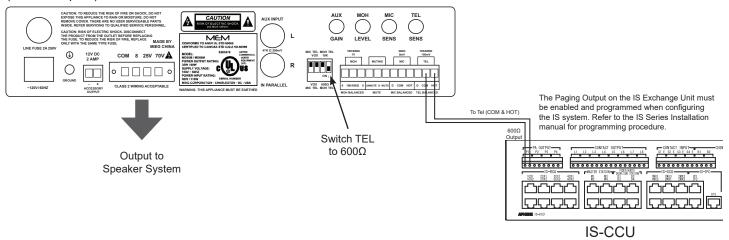
The paging output on the IX Series stations must be enabled and programmed. Refer to the appropriate IX Series Installation Manual for programming procedures.



#### WIRING DIAGRAM

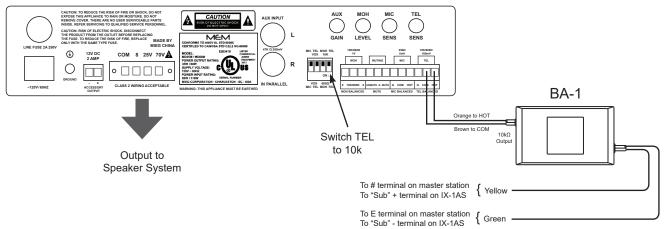
MDM Series Amps with IS Series:

Page through an overhead speaker system from an IS Series system using the IS-CCU, IS-SCU, or IS-RCU (P1-P4 outputs).



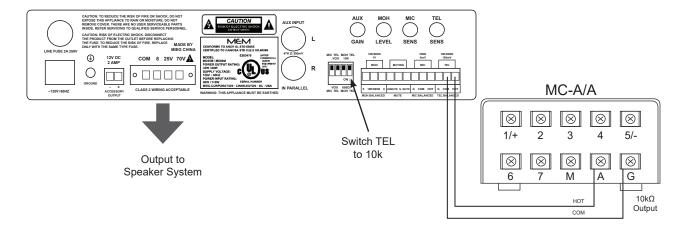
#### WIRING DIAGRAM

MDM Series Amps with the BA-1:



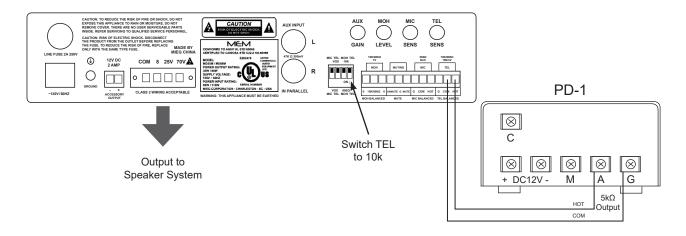
#### **WIRING DIAGRAM**

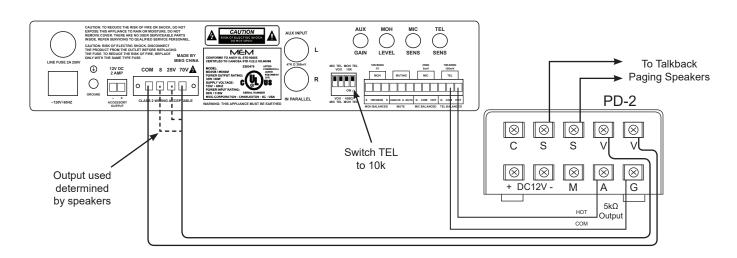
MDM Series Amps with MC-A/A on the MarketCom Series:



#### WIRING DIAGRAM

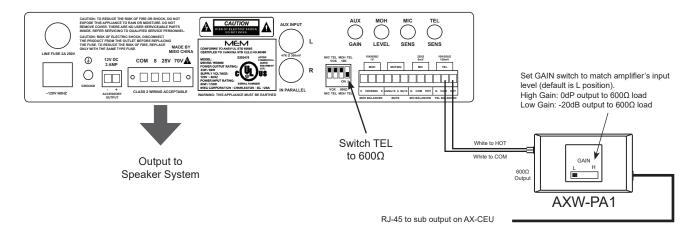
MDM Series Amps with PD-1 or PD-2 on the TD-H Series:





#### WIRING DIAGRAM

MDM Series Amps with the AXW-PA1 on the AX Series:



#### **SERVICE ISSUES**

- 1. For assistance in connecting the MDM Series amplifier to an Aiphone system, contact Aiphone Technical Support at (800) 692-0200 during the hours of 5:00 am to 4:30 pm Pacific Time.
- 2. For other questions not associated with an Aiphone system, contact MIEG Technical Support at (843) 819-8883.

For repair service on a MDM Series amplifier provided by Aiphone, follow these steps:

- 1. Call MIEG at (843) 819-8883 and ask for a return authorization (RA) number.
- 2. Advise MIEG you purchased the unit from Aiphone and are requesting to have it evaluated for repair.
- 3. Provide MIEG the model number, serial number, and a brief description of the issue(s) you are experiencing.
- 4. Send the unit in proper packaging to MIEG address below.
- 5. MIEG will repair or replace the unit and return it directly to you, at no charge.
- 6. MDM Series amplifiers have a 5-year warranty on parts and labor.

#### RA#

MIEG CORPORATION 2300 CLEMENTS FERRY ROAD, SUITE 202 CHARLESTON, SC 29492 ATTN: SERVICE DEPARTMENT

#### SPECIFICATIONS and WARRANTY:

Refer to MDM Series Installation and Operating Instructions included with the amplifier.