

EN Installation Instructions



1.0 Introduction

The SE485 is designed as an interface between the RS-485 signal bus of the Security Escort Transponder and the Serial Bus (RS-232) of the Security Escort Central Station.

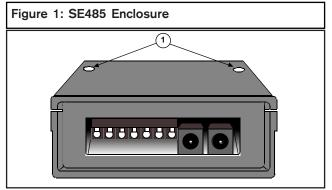
2.0 Specifications

Table 1: Specifications		
Dimensions	135 mm x 85 mm x 30 mm (5.375 in. x 3.3125 in. x 1.1875 in.)	
Power	Use the included 120 VAC adapter to 9 VDC, 300 mA or power from the transponder.	
Recommended Cable	Two twisted pair, four conductor, 0.8 mm (22 AWG)	
Compatibility	EA500B Transponder EA501B Transponder	

3.0 Installation

To install the SE485:

1. Remove the cover by removing the cover screws (see *Figure 1*).



1 - Cover screws

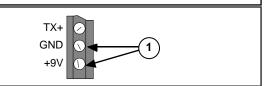
- 2. Connect the wiring (see *Figure 2*).
- 3. After wiring the system, replace the cover and power up the unit.
- 4. Wire the connectors as indicated in *Table 2*.

Table 2: Wiring Chart		
SE485	Transponder	
RX-	TX-	
RX+	TX+	
TX-	RX-	
TX+	RX+	

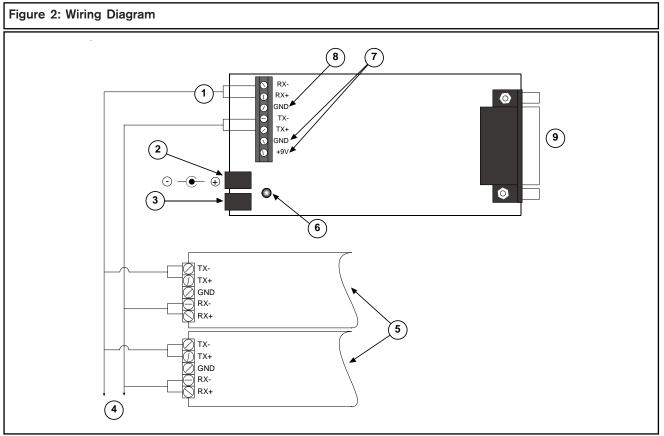
4.0 Installation and Operation Notes

- Each transponder must have its own address.
- For the Security Escort system to maintain operation, the SE485 must be powered at all times. Use the 9 V adaptor provided plugged into an Uninterrupted Power Supply (UPS).
- The SE485 can also be powered from the transponder's 9 V output connected to the 9 VDC input wiring connectors (see *Figure 3*).
- Up to four SE485s can be included in an installation. For multiple SE485s, use the connector cable provided.





1 - 9 VDC input from transponder



- 1 Twisted pair wire
- 2 Power supply (31578) center positive
- 3 Connector for multiple SE485s
- 4 To next transponder
- 5 Escort transponder

6 - Power LED

- 7 Optional 9 VDC input from transponder
- 8 Wiring connectors to transponder (ground not needed)
- 9 To central station RS-232 port. Use 25 pin male to 9 pin female (or 25 pin male to 25 pin female) straight computer serial cable no longer than 15 m (50 feet). Do not use null modem cable.

Bosch Security Systems 130 Perinton Parkway Fairport, NY 14450-9199 USA www.boschsecurity.us Customer Service: (800) 289-0096 Technical Support: (888) 886-6189

© 2003 Bosch Security Systems Subject to change | Printed in the USA 30885D

