8300 Electric Strike

Works with cylindrical locksets and accommodates latchbolts up to 5/8" throw



The fire rated, concealed solution for cylindrical locksets.

The 8300 Series Electric Strike is a fire rated, compact, high performance electric strike featuring a unique concealed design for use with cylindrical locksets. No cutting on the frame is required. Simply remove the existing ANSI strike plate, adjust the vertical alignment feature to the latchbolt centerline and install. Its strength is derived from a unique keeper pin locking design, enabling the 8300 to exceed the ratings of the frame, door and locking hardware. This unique electric strike is easy to install and complies with NFPA 80-07 guidelines for retrofit into fire rated frames. The 8300 accommodates latchbolts up to 5/8" throw.

Features

Standard Features

• Complies with the guidelines for retrofit into fire rated frames

Also available in

- No cutting on frame required for 4-7/8" ANSI prep
- Vertical adjustability to accommodate door sag and misalignment
- Tamper resistant
- Static strength 1,500 lbs
- Dynamic strength 70 ft-lbs
- Endurance 1 million cycles
- Field selectable fail safe/fail secure
- Non-handed
- Accommodates 1/2" 5/8"
 [12.7mm 15.9mm] cylindrical
 latchbolt
 (5/8" [15.9mm] with
 1/8" [3.175] door gap)
- Strike body depth 1-1/16" [27.3mm]
- Plug-in connector
- SecuriCare five-year, no-fault, no questions asked warranty (Addition of SMART Pac® III extends the warranty to 10 years)

Optional Features

• LBM Latchbolt monitor

Accessories

- 2001M Plug-in bridge rectifier
- 2004M ElectroLynx® adapter
- 2005M3 SMART Pac® III
- 2006M Plug-in buzzer







Specifications

Certifications

- ANSI/BHMA A156.31, Grade 1
- UL 1034 burglary-resistant listed and suitable for outdoor use
- UL 294 listed
- RoHS compliant
- UL 10C fire rated, 3-hour single door (fail secure only)
- CAN/ULC-S104 fire door conformant
- NFPA-252 fire door compliant
- ASTM-E152 fire door compliant
- NFPA 80-07 compliant

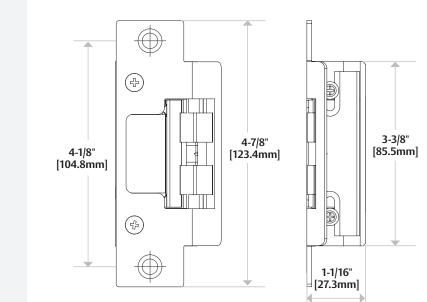
Frame Application

- Metal
- Wood
- Aluminum

Electrical (DC Continuous Duty)

- Dual voltage 12/24 VDC/VAC
- 240 mA at 12 VDC/120 mA at 24 VDC
- PoE friendly





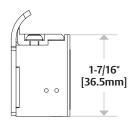


Diagram shown with 801 Option

How to Order

	SERIES	MODEL	FINISH	OPTION (S)
	8300	С	- 630	– LBM
8300	option kits ordered separately	C* Complete Electric Strike; includes the 801 and 801A faceplates	630 Satin Stainless Steel	(Blank) No monitor
		(blank) Strike Body Only		LBM Latchbolt Monitor
		(blank) Strike Body Only		LBM Latchbolt Monitor

*Complete Pacs are only available in the 630 finish

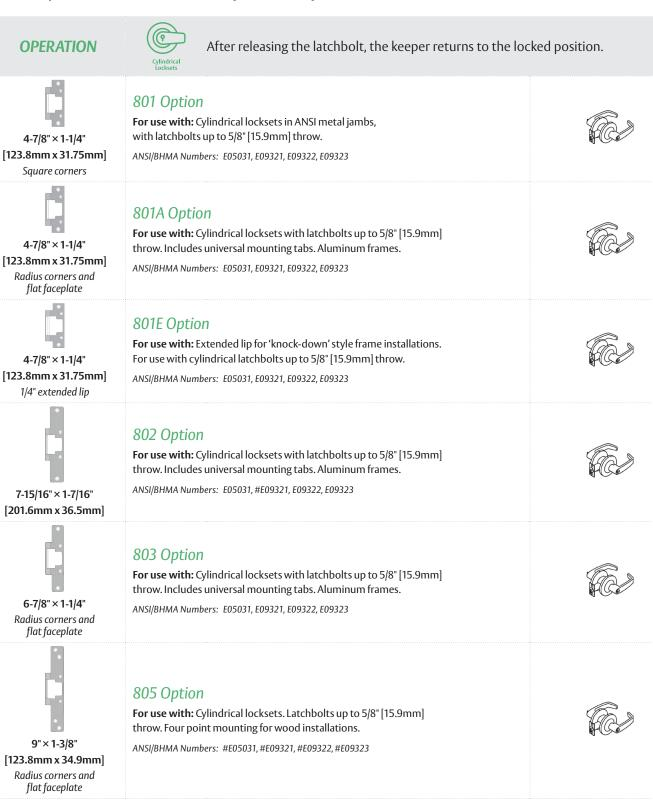
FACEPLATE OPTIONS	FINISH	
801	– 613E	
For Cylindrical Locksets (ANSI Metal)	605 Bright Brass	
801 Option 4-7/8" x 1-1/4"	606 Satin Brass	
For Cylindrical Locksets (Aluminum)	612 Satin Bronze613E Dark Oxidized Satin Brass629 Bright Stainless Steel	
801A Option 4-7/8" x 1-1/4"		
802 Option 7-15/16" x 1-7/16"		
803 Option 6-7/8" x 1-1/4"		
For Cylindrical Locksets (Wood)	630 Satin Stainless Steel	
804 Option 10" x 1-3/8"	BLK Black	

NOTE: Electric strike compatibility is determined at time of electric strike product release. ASSA ABLOY is not responsible for incompatibility of products that have changed in design or craftsmanship by their respective manufacturers. When compatibility is a concern, contact Customer Support for application assistance.

US hesinnovations.com | 800 626 7590 | customerservice.hes@assaabloy.com Canada assaabloydss.ca | 800 461 3007 | sales.dss.ca@assaabloy.com Updated 7/31/23 Patent pending and/or patent www.assaabloydss.com/patents

Copyright © 2023, Hanchett Entry Systems, Inc., an ASSA ABLOY Group company. All rights reserved. Reproduction in whole or in part without the express written permission of Hanchett Entry Systems, Inc. is prohibited.

8000/8300 Series Faceplate Options



.....

"For use with" information is offered as a recommendation only. Reference should be made to the lockset manufacturer for proper installation instructions necessary to meet compatibility requirements.

h.e.s.

ASSA ABLOY

Reduce your install time by evaluating your opening

The 8000/8300 Electric Strikes can be adjusted to compensate for frame and door irregularities. Sometimes, adjusting the frame and door back to industry standards is not an option. Here are some tips to quickly compensate for frame twist and determine the condition of the latchbolt.

Measure Frame Twist

One way to measure frame twist is to place a carpenter square on the stop and the face of the door. If the angle is less than 90 degrees, the 45 degree ramp angle of the 8000/8300 is steepened and may need to be corrected as shown (*Figure 1*).

We recommend you check the condition of the latchbolt prior to installing the 8000/8300. Poorly constructed, worn out or damaged latchbolts may not slide along a ramp at any angle. To check the condition of your latchbolt, we recommend applying a slight force to the tip of the latchbolt (about 45 degrees to the door face). Make sure the latchbolt can be pushed up into the door.

Compensate for Frame Twist

When a frame is twisted, the relationship between the face of a closed door and of the inside face of the frame (i.e., rabbet) may not meet the 90 degree industry standard. Untrue frames and doors impact latchbolt wear and the force required to exit, so we recommend you ensure that the angle is between 90–95 degrees.

If manipulating the frame is not possible, we recommend placing several shims included under the top and bottom (stop side) of the faceplate (*Figure 2*). This effectively increases the 8000/8300 ramp angle and compensates for frame twist. You can also compensate for frame twist by placing shims under the top and bottom (bevel side) of the latchbolt (*Figure 3*).

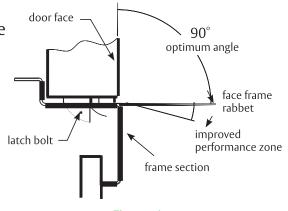


Figure 1



Figure 2

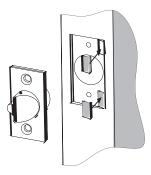


Figure 3

US hesinnovations.com | 800 626 7590 | customerservice.hes@assaabloy.com

Updated 7/31/23 Patent pending and/or patent www.assaabloydss.com/patents

Canada assaabloydss.ca | 800 461 3007 | sales.dss.ca@assaabloy.com

Copyright © 2023, Hanchett Entry Systems, Inc., an ASSA ABLOY Group company. All rights reserved. Reproduction in whole or in part without the express written permission of Hanchett Entry Systems, Inc. is prohibited.