

PRODUCT FEATURES

- Secure mounted to door frame for strength and reliability
- Fully sealed for weatherproof operations
- Sealed 10 ft. [3.05m] jacketed, stranded conductor cable
- Automatic dual voltage no field adjustment required
- Instant release circuit no residual magnetism
- Noise suppression no interference with sensitive electronics
- · Efficient, low power usage
- All ferrous metal surfaces plated for durability and rust resistance
- MagnaCare Lifetime Replacement No Fault Warranty

PRODUCT OPTIONS

- · Flexible mounting options for
- > Out-swing
- > In-swing
- Swing through
- > Sliding
- Metal, wood, Herculite and glass door with aluminum frame
- Surface mounting for magnet or strike plate
- BondSTAT magnetic bond sensor Patented (MBS)
- Integrated door position switch (DPS)

SPECIFICATIONS

- UL 10C Listed
- CAN4-S104, CAN/ ULC-S533 Listed
- ANSI/UL 294 Listed
- ANSI/BHMA 156.23, Grade 1; E08561-1000, E08571-1000, E08581-1000, E08591-1000
- CSFM California State Fire Marshal Approved
- CE:EN 50091-1, EN 61000-6-2
- NEMA: 4X
- IEC: IP66
- Patents: 6,007,119; 6,135,515; 1,021,633; 741,880; ZL98809925X; 8,094,017

Holding Force:

1200lbs [544kg]

Dimensions:

Magnalock: 10-7/8"L x1-3/16"D x1-1/2"H Strike: 10-7/8"L x1-7/16"D x1-1/2"H

Electrical:

320mA at 12VDC 170mA at 24VDC

Operating Temperature:

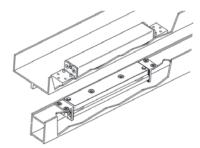
-40 to +140F [-40 to +60C] Indoor or Outdoor use Not for use in open channel doors

Shipping Weight:

6lbs [2.72kg]

Finishes:

US32D/630 — Satin Stainless Steel Finish



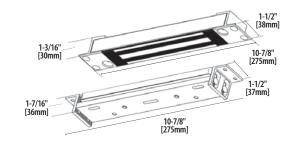


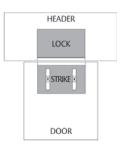
SAM1200lbs Shear Aligning Magnalock[®]

Hidden Strength at Any Angle for Any Application

Magnalock quality with concealed holding force and flexible mounting options for the most challenging door control situations. The SAM Shear Aligning Magnalock mounts fully concealed into wood, steel, aluminum or Herculite doors in any position: top, side or bottom. The SAM also has mounting options for swing through and sliding single or double doors.

>> MODELS		PART # Description	
SAM	Shear Magnalock - 12/24VDC, Self Aligning		
SAMB	Shear Magnalock - 12/24VDC, Self Aligning, MBS		
SAMBD	Shear Magnalock - 12/24VDC, Self Aligning, MBS, DPS		
SAMD	Shear Magnalock - 12/2	AVDC, Self Aligning, DPS	













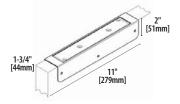
ACCESSORIES SAM



SWB » SAM WOOD BRACKET

- SAM Wood Door Bracket provides additional strength and protection for the SAM strike plate in wood door applications
- MagnaCare Lifetime Replacement No Fault Warranty

>> MODELS		PART# Description
SWB-03	SAM Wood Bracket - Brass Polished	
SWB-10B	SAM Wood Bracket - Oil Rubbed Bronze	
SWB-26D	SAM Wood Bracket - Satin Stainless	







SAM SURFACE MOUNT KIT

- · For specialty applications
- Permits the SAM magnet, strike or both to be surface mounted when mortising is not possible
- · Stainless Steel
- MagnaCare Lifetime Replacement No Fault Warranty

>> MODE	PART # Description	
SMLS	Surface Mount Housing Lock - Shear	
SMSS	Surface Mount Housing Strike - Shear	



ASSA ABLOY, the global leader in door opening solutions

EFFECTIVELY CONTROL PATIENT MOVEMENT THROUGH CRITICAL **EGRESS DOORS**



iMXDa

Fully Integrated Movement Exit Delay System

The safety and security that special patients need. The peace of mind that caregivers and family desire.

Model iEXDa is available for alarm initiation using standard panic exit devices - ideal for doors equipped with access control entry.

Model iMXDaH is designed and certified for use with the Hugs® Infant Protection system.





movement is quickly "trained" and set/reset in seconds using the mortise keyswitch





1.800.MAGLOCK