

# Auxiliary Locks Cabinet Locks, Deadlocks, Padlocks



**ASSA ABLOY** An ASSA ABLOY Group brand



# Table of Contents

#### **CONTENTS**

Yale Commercial Solutions	······································
Finishes	∠
How to Order	5
D Series Cylindrical Deadbolts	6-10
Mortise Deadlocks	11-12
Padlocks	13-17
Auxiliary Rim Locks/Components	18-24
Cabinet Locks	25
Special Purpose Locks	26
Electrical Switch Cylinders	27
YSSL10 Auxiliary Latch	28
-	

#### **AUXILIARY LOCKS**

Yale provides a wide range of auxiliary and special purpose locks designed to fit a variety of demanding applications. Product offerings include high quality latchlocks, deadlocks, deadbolts and rim locks with both standard and alternative rim cylinders. Cabinet locks, special purpose locks and padlocks are also available, completing a collection of dependable products specifically engineered to provide strong security and key control.

Whether your requirements are for a basic or more sophisticated security system, Yale Works for You<sup>SM</sup>.

#### **PRODUCTS**







**Cabinet Locks** 



**Auxiliary Rim Locks** 



Cylindrical Deadbolts



#### MicroShield®

As part of their promise to provide innovative solutions to their customers, certain ASSA ABLOY Group brands offer the MicroShield® technology, a silver-based antimicrobial coating designed to inhibit the growth of bacteria.

MicroShield® is a registered trademark of Yale Security Inc., an ASSA ABLOY Group company.



# Yale Commercial Solutions

Yale® Commercial Solutions offers innovative and reliable products to solve the challenges of commercial, retail, hospitality, assisted living, mixed-use and multi-family properties. With over 150 years of door hardware experience, Yale's expertise extends beyond products to people - and provides the service and support you expect.

Featuring durable products to meet all your facilities' requirements, and the quality you expect from a leader in the door hardware industry, Yale Works for You<sup>SM</sup>.

#### **Cylindrical Locks**



- ANSI/BHMA Certification provides strength and durability
- Suitable for a range of commercial applications
- Available in a wide variety of functions and finishes
- Ideal for offices, commercial buildings, and more

#### **Mortise Locks**



- ANSI/BHMA Grade 1
   Certification offers strength and reliability
- Heavy-duty trim resists damage and vandalism
- Well-suited to any industrial or commercial application
- Ideal for offices, shopping centers, commercial spaces and more

#### **Exit Devices**



- Available in economy, commercial, architectural and traditional styles to suit any application
- Rim, SquareBolt®, concealed vertical rod, surface vertical rod configurations and electrified options offered
- ANSI/BHMA certifications for durability

#### **Door Closers**



- Range of installation and arm options available
- Wide variety of functions available including backcheck, closing speed, latching speed and delayed action



# **Finishes**



1. 613 and 722 finishes available by Special Product Application Request only. Contact customer service for more information.



Finish available with MicroShield® antimicrobial coating. Add YMS suffix to order MicroShield antimicrobial coating.

MicroShield coating may vary finish color from architectural standards. MicroShield is not intended as a substitute for traditional infection control programs such as hand hygiene or use of disinfectants. Coated products must still be cleaned to ensure the surfaces will be free of destructive microbes. Yale makes no representations or warranties, express or implied, as to the efficacy of MicroShield.



# How to Order

The following is an example order string for reference when placing your order. The item you order may or may not require use of all indicated segments. Please refer to the relevant product page(s) to include all necessary information that will allow us to properly fill your order.

Qty.	Model	#	Highest Keying Level	Description	F	inish	Hand	Strike	Cylinder	Door Thickness	Other*
100	351		MK	Lock	:	612	RH	30S	2153	1-3/4"	

<sup>\*</sup>Specific keying, 7-pin cylinder, spacer plate, special cylinder rings, etc.

#### HOW TO ORDER D SERIES DEADBOLTS

Function	Hand	Cylinder Door Thickness		Keying	Finish			
D212	RH	1807	1-3/4"	KR	626			
Deadbolt Model Number Description:								

D	Х	Х	Х
Model Number	Grade	Function	Backset "1" = 2-3/8" "2" = 2-3/4"



# D Series Cylindrical Deadbolts

Yale® D Series deadbolts are the ideal choice for a wide variety of commercial applications where consistent quality, ease of use and installation are required.



#### TECHNICAL INFORMATION

ANSI/BHMA	D100: Certified ANSI/BHMA A156.36 Grade 1. D200: Certified ANSI/BHMA A156.36 Grade 2.
Fire Listings	D series deadbolts, when used in conjunction with the primary latching device, are UL - cUL listed for use with Classified steel covered composite or hollow metal doors rated up to and including 3 hours; wood and plastic covered composite doors rated up to and including 1-1/2 hours; and wood core doors rated for 20 minutes. Note: Any retrofit or other field modification to a fire rated opening can potentially impact the fire rating of the opening, and Yale Locks & Hardware makes no representations or warranties concerning what such impact may be in any specific situation. When retrofitting any portion of an existing fire rated opening, or specifying and installing a new fire-rated opening, please consult with a code specialist or local code official (Authority Having Jurisdiction) to ensure compliance with all applicable codes and ratings.
Deadbolt	1" (25mm) throw, solid steel deadbolt with hardened, free spinning, steel pin insert.
Fronts	2-1/4" x 1" (57mm x 25mm) front and 1-1/8" (29mm) latch front filler supplied standard with each D series deadbolt.
Strikes	2-3/4" x 1-1/8" (70mm x 29mm) metal and wood door strikes with strike reinforcement supplied standard.
Handing	Functions are non-handed and easily field reversible.
Backset	2-3/4" (70mm) or 2-3/8" (60mm) backset.
Door Thickness	Standard for 1-3/8" (35mm) to 1-3/4" (44mm) thick doors.
Installation	Can be installed on doors prepared to ANSI/BHMA A156.115 specifications using a simple bored-hole installation for square or beveled doors, opening in or out.
Finishes	605, 606, 612, 613, 613E, 619, 625, 626, BSP, WSP. See page 4 for more information. Cylinders provided in 626 or 606 finish only.
Warranty	1 year mechanical

#### **OPTIONS**

- Available with visual occupancy indicator options, displaying "In Use" or "Vacant" depending on the status of the deadbolt
- Several SFIC functions feature concealed interior screws that only the control key may access. See page 7 for available functions.





Occupancy indicator options as shown when deadbolt retracted and thrown









# D Series Cylindrical Deadbolts

## D100 GRADE 1

D111 & D112 B-D171 & B-D172*	D121 & D122**	D131 & D132	D141 & D142	D151 & D152	D161 & D162 B-D181 & B-D182*
				© —	© ONLY
	Deadbolt operated by key outside, key inside.	Cylinder x Blank Rose: Deadbolt operated by key outside. Blank rose with exposed screws inside.	Blank Plate x Thumbturn: Deadbolt operated by thumbturn inside only.	Cylinder: Deadbolt operated by key inside only	Cylinder x Classroom Thumbturn: Deadbolt operated by key outside, deadbolt retracted by thumbturn inside. Thumbturn will not project deadbolt.

<sup>\*</sup>Concealed interior screws. Available SFIC only.

#### D200 GRADE 2

D211 & D212 B-D211 & B-D212	D221 & D222**	D231 & D232	D241 & D242	D251 & D252	D261 & D262	D291 & D292
				0	© ONLY	[0]
'	Cylinder x Cylinder: Deadbolt operated by key outside, key inside.	Cylinder x Blank Rose: Deadbolt operated by key outside. Blank rose with exposed screws inside.	Blank Plate x Thumbturn: Deadbolt operated by thumbturn inside only.	Cylinder: Deadbolt operated by key inside only	by key outside, deadbolt retracted by thumbturn inside. Thumbturn will not project deadbolt.	Occupancy Indicator x Thumbturn Deadbolt operated by thumbturn inside, emergency override key outside. Outside indicator displays "In Use" when deadbolt thrown or "Vacant" when deadbolt retracted.

#### MODEL NUMBERS

Model N	umbers	ANSI	: Function Description	Backast
D100	D200	(Grade 1 / Grade 2)	Function Description	Backset
D111 or B-D171	D212 or B212	F0151 / F0152	Culindor v. Thumbature	2-3/8"
D112 or B-D172	D212 or B212	E0151 / E0152	Cylinder x Thumbturn	2-3/4"
D121	D221	F0141 / F0142	Culindar v Culindar	2-3/8"
D122	D222	E0141 / E0142	Cylinder x Cylinder	2-3/4"
D131	D231	E0161 / F0162	Culinder v Blank Base	2-3/8"
D132	D232	E0161 / E0162	: Cylinder x Blank Rose	2-3/4"
D141	D241	F0191 / F0192	Blank Plate x Thumbturn	2-3/8"
D142	D242	E01917 E0192	Dialik Plate X ITIUITIDIUITI	2-3/4"
D151	D251	E0101 / F0102	Blank Plate x Cylinder	2-3/8"
D152	D252	E01017 E0102	Blank Flate X Cyllinder	2-3/4"
D161 or B-D181	D261	E0171 / F0172	Cylinder x Classroom	2-3/8"
D162 or B-D182	D262	E01717 E0172	: Thumbturn	2-3/4"
N/A	D291		Occupancy Indicator x	2-3/8"
N/A	D292	IN/A	Thumbturn	2-3/4"

<sup>\*\*</sup>SFIC version features concealed interior screws.



# D Series Cylinders/Keying

#### FIXED CORE

Illustration	Туре	Model Number	Number of Pins
	Cylinder for use with DX11, DX12, DX31, DX32, DX51, DX52, DX61, DX62. Includes breakoff tailpiece.	1807	6
T.	Cylinder for use with DX21, DX22. Includes optional tailpiece for 1-3/8" thick doors.	1808	6

Note: For 'X' in model number, use '1' for D100 Series and '2' for D200 Series.

## INTERCHANGEABLE CORE

Model Number	Number of Pin	Tale Lighter	C'a
1210	6	("3	3
1220	7		
5210	6	K800 Shown	K600 Shown
5220	7		
K800	6 or 7 (Specify)		
K600	6 or 7 (Specify)		
	1210 1220 5210 5220 K800	1210 6 1220 7 5210 6 5220 7 K800 6 or 7 (Specify)	Model Number         Number of Pin           1210         6           1220         7           5210         6           5220         7           K800         6 or 7 (Specify)

Note: Large Format IC core available for D100 and D200 Series. Specify deadbolt model number x core model number. i.e. D112 x 1210 or D112 x 5210

#### Keying:

All cylinders furnished standard 6-pin, keyed random, pinned to Yale .019" specification. Each deadbolt furnished with two nickel silver keys.

#### **Options:**

Cylinders available 0-bitted, keyed alike, master keyed or construction master keyed upon request. (Yale® KeyMark® cylinders not available 0-bitted.)

#### SMALL FORMAT INTERCHANGEABLE CORE

A P. J. T.	 D C		O1
Cylinder Type	 Prefix		Ordering Example
SFIC (Accepts all Small Format Interchangeable Cores) 6- or 7-pin.	В	:	B-D112 x 626 or B-D212 x 626



# D Series Cylinders/Keying

# COMPETITOR KEYWAY CYLINDERS/CORES

Illustration	Туре	Model Number	Number of Pins
E.	Best® Keyway Core. Available keyed random, master keyed or uncombinated. Specify keyway A, B, C, D, E, F, G, H, J, K, L or M.	A600	6 or 7 (Specify)
	Schlage® "C" Keyway Cylinder. For use with DX11, DX12, DX31, DX32, DX51, DX52, DX61, DX62. Includes breakoff tailpiece. Available 0-bitted or keyed random.	2807-C	6
	Schlage® "C" Keyway Cylinder. For use with DX21, DX22. Includes optional tailpiece for 1-3/8" thick doors. Available 0-bitted or keyed random.	2808-C	6
******	Corbin Russwin "L4" Keyway Cylinder. Available keyed random.	3806 x L4	6
	Corbin "60" Keyway Cylinder. Available keyed random.	3806 x 60	6
	Russwin "D1" Keyway Cylinder. Available keyed random.	3806 x D1	6
	Sargent "LA" Keyway Cylinder. Available keyed random.	3806 x LA	6
	Schlage® "E" Keyway Cylinder. Available keyed random.	3806 x E	6

Note: 3806 cylinders are supplied with applicable tailpieces that are needed operate all D Series functions. These cylinders are not ANSI/BHMA certified.

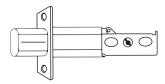


# D Series Cylindrical Deadbolts

#### DEADBOLT ASSEMBLIES

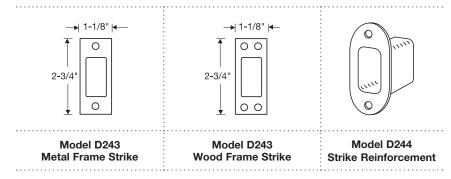
Model No.	Backset	Throw	Front
D34	2-3/4" (70mm)	1" (25mm)	Square 2-1/4" x 1" (57mm x 25mm)
D38	2-3/8" (60mm)	1" (25mm)	Square 2-1/4" x 1" (57mm x 25mm)
D34R	2-3/4" (70mm)	1" (25mm)	Radius 2-1/4" x 1" (57mm x 25mm)
D38R	2-3/8" (60mm)	1" (25mm)	Radius 2-1/4" x 1" (57mm x 25mm)

Note: 1-1/8" (29mm) Front filler supplied standard with all square corner fronts.



## **STRIKES**

Each D series deadbolt furnished standard with metal frame strike, wood frame strike and strike reinforcement.



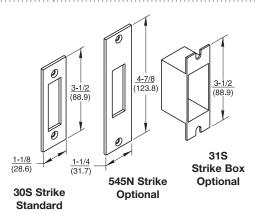
Note: Model D243 is a strike packet which includes both wood and metal frame strikes and corresponding screws.



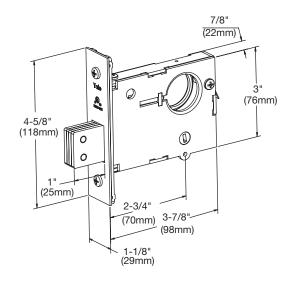
# 350 Series Mortise Deadlocks

## TECHNICAL INFORMATION

Description	350
Application	Mortise installation for 1-3/4" (44mm) doors, unless otherwise specified. 3" thick doors maximum for thumbturn functions.
Backset	2-3/4" (70mm) only.
Door Prep	The 350 series mortise deadlocks conform to ANSI/BHMA Specifications A156.115 which cover hardware preparations for steel doors and steel frames and A156.115-W which cover hardware preparations for wood doors with wood or steel frames.
Fire Listings	350 series deadlocks, when used in conjunction with the primary latching device, are UL - cUL listed for use on fire doors having a rating up to and including 3 hours. In addition, the 350 series are cUL listed for use on wood doors having a rating up to and including 90 minutes.  Note: Any retrofit or other field modification to a fire rated opening can potentially impact the fire rating of the opening, and Yale Locks & Hardware makes no representations or warranties concerning what such impact may be in any specific situation. When retrofitting any portion of an existing fire rated opening, or specifying and installing a new fire-rated opening, please consult with a code specialist or local code official (Authority Having Jurisdiction) to ensure compliance with all applicable codes and ratings.
Handing	Functions are non-handed and easily field reversible.
Deadbolt	Laminated stacked steel with hardened pin, 1" (25mm) throw.
Front	4-5/8" x 1-1/8" (117mm x 29mm) Brass, bronze or stainless steel. Adjustable to accommodate flat or beveled-edged doors (bevel adjustment 1/8" in 2" (3mm in 51mm).
Case	Heavy wrought steel, zinc plated and dichromated.
Finishes	605, 606, 611, 612, 613E, 618, 619, 625, 626, 629, 630, US10BL, US20D, BSP, WSP. See page 4 for more information.
Strike	3-1/2" x 1-1/8", model number 30S provided standard. ANSI/BHMA A156.115 strike 4-7/8" x 1-1/4", model number 545N optional. Optional wrought box model number 31S available to order.

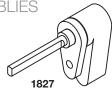








Used with all 350 series locks that have a thumbturn.





# 350 Series Mortise Deadlocks

#### **FUNCTIONS**

351


Deadbolt operated by key outside and inside.



Outside Inside

354

Deadbolt operated by thumbturn inside only. No outside operation.



Outside

352

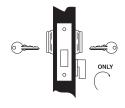
Deadbolt operated by key outside and thumbturn inside.



Outside Inside

356

Deadbolt operated by key outside and inside. Inside thumbturn will retract deadbolt, but will not project it. Uses classroom function mortise lockbody.\*



Outside Inside

353

Deadbolt operated by key outside only. No inside operation.



Outside Inside

357

Deadbolt operated by key outside. Inside thumbturn will retract deadbolt, but will not project it. Uses classroom function mortise lockbody.\*



Outside Inside

\*351, 352, 353 and 354 use lockbody p/n 50-0352-0001-999 356 and 357 use lockbody p/n 50-0357-0001-999

Inside

## **CYLINDERS**

1-1/8", 6-pin fixed core mortise cylinder, model number 2153 x 2160 cam provided standard.

Model Number	Description	Length	Cam	Collar*
2153	: 6-pin fixed core	1-1/8"	2160	1767.250
2153	7-pin fixed core	1-1/4"	2160	1765.375
2196	: 6-pin LFIC complete	1-1/2"	2160	1765.656
2197	: 7-pin LFIC complete	1-11/16"	2160	1765.844
5153	6-pin security fixed core	1-1/8"	2160	1765.250
5153	7-pin security fixed core	1-1/4"	2160	1765.375
5196	: 6-pin security LFIC complete	1-1/2"	2160	1765.656
5197	7-pin security LFIC complete	1-11/16"	2160	1765.844
K100	6-or 7-pin Yale® KeyMark® fixed core	1-1/8"	KC1	1765.312
K820	: 6-pin <i>Yale KeyMark</i> LFIC complete	1-1/2"	KC1	1765.656
K820	7-pin Yale KeyMark LFIC complete	1-11/16"	KC1	1765.844
K620	6-pin <i>Yale KeyMark</i> SFIC complete	1-1/4"	KC1	1765.375
K620	7-pin Yale KeyMark SFIC complete	1-3/8"	KC1	1765.563
A620	: 6-pin Best® keyway SFIC complete	1-1/4"	KC1	1765.375
A620	7-pin Best® keyway SFIC complete	1-3/8"	KC1	1765.563

<sup>\*1-3/4&</sup>quot; thick doors. For other door thicknesses, contact Technical Support. Collar must be specified when cylinder ordered separately.



# PD400 Series Padlocks

#### **FEATURES**

Case: Chrome Plated Steel

Shackle: High strength molybdenum alloy steel. Rust resistant with a chrome finish. Optional

brass shackles available.

Shackle Diameter: 5/16" (8mm)

**Shackle Locking:** Two hardened steel balls at heel and toe of shackle.

**Extended Shackles:** Optional shackles with 2" and 3" vertical clearance are available to order. **Chains:** Optional 9" chains available with clevis around shackle. To order with padlocks specify

suffix:

• "S42A" = brass chain

• "S42S" = steel chain

See page 17 for chains ordered separately.

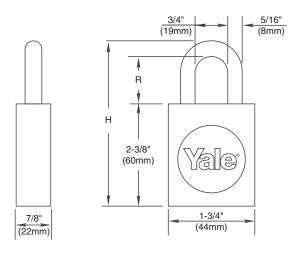
Keying: 6-pin only. Furnished standard with Yale 1801 type component cylinder; available KA, KD

or master keyed only (not available 0-bitted or unassembled). Not re-keyable.

**Keys:** Two nickel silver change keys supplied with each padlock.



#### DIMENSIONS AND DETAILS



Model Numbers		• • •	_ Vertical Clearance			
Molybdenum Steel Shackle	Brass Shackle	Description	(R)	Overall Height (H)	Pins	
PD416	PD416B	Fixed Core	1-1/16" (27mm)	3-3/4" (95mm)	6	
PD2416	PD2416B	Fixed Core	2" (51mm)	4-3/8" (111mm)	6	
PD3416	PD3416B	Fixed Core	3" (76mm)	5-3/8" (137mm)	6	

Note: All dimensions are in inches and are to the nearest 1/16" (2mm). Dimensions are nominal.



## PD500 Series Padlocks

Available in fixed core, large format interchangeable core (LFIC), and small format interchangeable core (SFIC).

#### **FEATURES**

Case: Solid Brass

**Shackle:** High strength molybdenum alloy steel. Rust resistant with a chrome finish. Optional brass shackles available.

**Shackle Diameter:** 3/8" (10mm) or 5/16" (8mm)

Shackle Locking: Two hardened steel balls at heel and toe of

shackle.

**Extended Shackles:** Optional shackles with 2" and 3" vertical clearance are available to order.

**Chains:** Optional 9" chains available with clevis around shackle or riveted to case. To order with padlocks specify suffix:

- for clevis around shackle
  - "S42A" = brass chain
  - "S42S" = steel chain
- · for clevis riveted to case
  - "C42A" = brass chain
  - "C42S" = steel chain

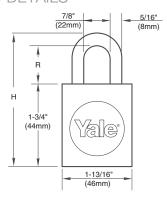
See page 17 for chains ordered separately.

**Keys:** Two nickel silver change keys supplied with each padlock. Control key quantity must be specified for interchangeable core.



#### DIMENSIONS AND DETAILS





Model Numbers			Case Vertical Clearance				
Molybdenum Steel Shackle	Brass Shackle	Description	Height (C)	(R)	Diameter (S)	Overall Height (H)	Pins
PD514	PD514B	LFIC	2-5/16"	1-1/16" (27mm)		3-3/4" (95mm)	6
PD2514	PD2514B	LFIC	(59mm)	2" (51mm)		4-3/8" (111mm)	6
PD3514	PD3514B	LFIC	(0011111)	3" (76mm)		5-3/8" (137mm)	6
PD515	PD515B	SFIC	2-1/4"	1-1/16" (27mm)		3-5/8" (91mm)	6 or 7
PD2515	PD2515B	SFIC	2-1/4 (57mm)	2" (51mm)	5/16" (8mm)	4-9/16" (115mm)	6 or 7
PD3515	PD3515B	SFIC	(3711111)	3" (76mm)		5-5/8"(142mm)	6 or 7
PD516	PD516B	Fixed Core		1-1/16" (27mm)		3-3/4" (95mm)	6
PD2516	PD2516B	Fixed Core		2" (51mm)		4-3/8" (111mm)	6
PD3516	PD3516B	Fixed Core		3" (76mm)		5-3/8" (137mm)	6
PD524	PD524B	LFIC		1-1/16" (27mm)		3-3/4" (95mm)	6
PD2524	PD2524B	LFIC		2" (51mm)		4-3/8" (111mm)	6
PD3524	PD3524B	LFIC		3" (76mm)		5-3/8" (137mm)	6
PD534	PD534B	LFIC	0.5/401	1-1/16" (27mm)		3-3/4" (95mm)	7
PD2534	PD2534B	LFIC	2-5/16" (59mm)	2" (51mm)		4-3/8" (111mm)	7
PD3534	PD3534B	LFIC	(3911111)	3" (76mm)	0 (011 (4.0)	5-3/8" (137mm)	7
PD525	PD525B	SFIC		1-1/16" (27mm)	3/8" (10mm)	3-3/4" (95mm)	6 or 7
PD2525	PD2525B	SFIC		2" (51mm)		4-3/8" (111mm)	6 or 7
PD3525	PD3525B	SFIC	:	3" (76mm)		5-3/8" (137mm)	6 or 7
PD526	PD526B	Fixed Core		1-1/16" (27mm)		3-3/4" (95mm)	6
PD2526	PD2526B	Fixed Core		2" (51mm)		4-3/8" (111mm)	6
PD3526	PD3526B	Fixed Core		: 3" (76mm)		5-3/8" (137mm)	6

Note: All dimensions are in inches and are to the nearest 1/16" (2mm). Dimensions are nominal.



# PD500 Series Padlocks

**Keying:** Padlocks available 0-bitted, uncombinated, keyed alike keyed different or master keyed. *Note: Yale KeyMark cylinders and cores are not available 0-bitted.* 

**LFIC** – Padlocks furnished standard less core. Available for Yale 6- or 7-pin large format interchangeable cores. Specify core and keying required.



#### Cores:

Model Number	Description
1210	6-pin Conventional
1220	7-pin Conventional
5210	6-pin Security
5220	7-pin Security
K800	6- or 7-pin Yale® KeyMark® (Specify number of pins required)

**SFIC** – Padlocks furnished standard less core. Available for 6- or 7-pin small format interchangeable core. Specify core and keying if required.



#### Cores:

Model Number	Description
K600	6- or 7-pin Yale® KeyMark® (Specify number of pins required)
A600	6- or 7-Pin Best® Keyway (Specify keyway and number of pins required)

**Fixed Core** – Available in 6-pin only. Furnished standard with Yale 1801 type component cylinder for easy re-keying in field. Security and Yale® KeyMark® cylinders available to order. Less cylinder also available, specify "x LC". Padlocks provided less cylinder are furnished with cylinder sleeve and adaptor.



#### **Cylinders:**

Model Number	Description
1801	Standard
5801	Security
K400	Yale <sup>®</sup> KeyMark <sup>®</sup>
2801	Schlage® C Keyway (0-bitted or keyed random only)

#### Cylinder and Sleeve





Unassembled

Assembled



## PD600 Series Padlocks

#### **FEATURES**

Case: Solid brass

Shackle: High strength molybdenum alloy steel. Rust resistant with a chrome finish.

Shackle Diameter: 5/16" (8mm)

**Shackle Locking:** Two hardened steel balls at heel and toe of shackle.

Extended Shackles: Optional shackles with 2" and 3" vertical clearance are available to order.

Chains: Optional 9" chains available with clevis around shackle or riveted to case. To order with

padlocks specify suffix:

· for clevis around shackle

- "S42A" = brass chain

- "S42S" = steel chain

• for clevis riveted to case

- "C42A" = brass chain

- "C42S" = steel chain

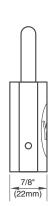
See page 17 for chains ordered separately.

**Keying:** 6-pin only. Furnished standard with Yale 1801 type component cylinder; available KA, KD or master keyed (not available 0-bitted or unassembled). Not re-keyable.

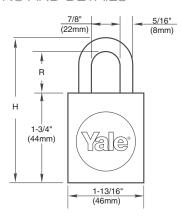
**Keys:** Two nickel silver change keys supplied with each padlock.

Note: The PD616 padlocks are key retaining. This means that the key cannot be removed from the padlock while the shackle is in the "unlocked" position. The key can only be removed if the shackle is in the "locked" position.

#### DIMENSIONS AND DETAILS



16



Model Numbers	•	Vertical Clearance	Overall Height		
Molybdenum Steel Shackle	Description	(R)	(H)	Pins	
PD616	Fixed Core	1-3/16" (30mm)	3-1/4" (82mm)	6	
PD2616	Fixed Core	1-1/2" (38mm)	3-9/16" (90mm)	6	

Note: All dimensions are in inches and are to the nearest 1/16" (2mm). Dimensions are nominal.





# Padlock Chains



525 shown.

Model No.	Material	Minimum Length	Shackle Diameter	Gauge Size
42A	Brass	<u>9"</u> (229mm)	<u>9/32"–5/16"</u> (7mm-8mm)	15
42S	Steel	<u>9"</u> (229mm)	<u>9/32"–5/16"</u> (7mm-8mm)	15

Chains are used with PD400, PD500 and PD600 series padlocks. All chains are double-link type.

42A and 42S chains riveted to case. Specify suffix "C42A" or "C42S".



42A and 42S chains with clevis. Specify suffix "S42A" or "S42S".



# Security Latchlock 80





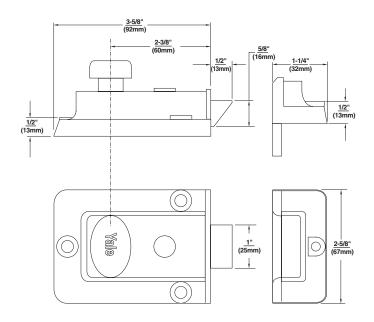
## **OPERATION**

**Outside:** Furnished standard with 5-pin rim cylinder 1109E.

**Inside:** Bolt can be deadlocked or held back by slide button, rendering the lock inoperable by key or knob.

Model Numbers		
80	Boxed	
V80		

## DIMENSIONS AND DETAILS




## TECHNICAL INFORMATION

Description	80
Backset	2-3/8" (60mm)
Material	Zinc Alloy
Springbolt Length	: 1/2" (13mm)
Reversible Latchbolt	Yes, order #8RB Strike
Cylinder	1109E - Brass 5-pin with anti-pick mushroom drivers
Case Finishes	Enameled Brasslux only
Cylinder Finish	Brass
2 Keys	: RB8
Door Thickness	1-3/8" to 2-1/4" (35mm-57mm)



# Security Latchlock 88





## **OPERATION**

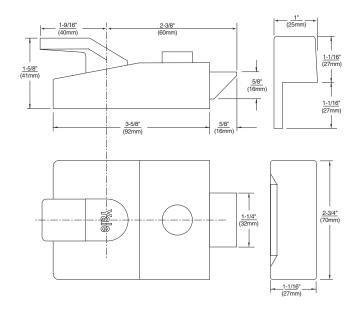
Outside: Furnished standard with

5-pin rim cylinder 1109E.

**Inside:** Bolt can be deadlocked or held back by slide button, rendering the lock inoperable by key or handle.

• • • • • • • • • • • • • • • • • • • •	• • • • • • • • • • • • • • • • • • • •				
Model Numbers					
88	Boxed				

# DIMENSIONS AND DETAILS



## TECHNICAL INFORMATION

Description	
Backset	2-3/8" (60mm)
Material	Zinc Alloy
Springbolt Length	: 5/8" (16mm)
Reversible Latchbolt	Yes, order #8RB Strike
Cylinder	: 1109E - Brass 5-pin with anti-pick mushroom drivers
Case Finishes	: Dark Metallic Grey only
Cylinder Finish	: Brass
2 Keys	: RB8
Door Thickness	: 1-3/8" to 2-1/4" (35mm-57mm)



# Heavy-Duty Latchbolt 112





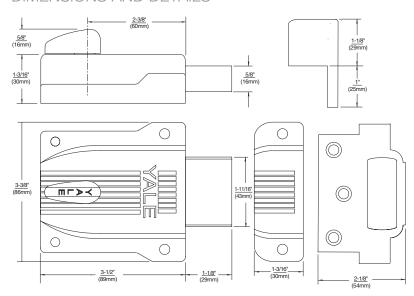
## **OPERATION**

**Outside:** Furnished standard with 5-pin rim cylinder 1109E.

**Inside:** 180° turn of the thumbturn throws or retracts deadbolt. Also available with flat strike, model no. 112F (for outswinging doors).

Model Numbers			
112	Boxed		
112F	Flat Strike, Boxed		

## DIMENSIONS AND DETAILS



#### TECHNICAL INFORMATION

Description	112
Backset	2-3/8" (60mm)
Material	Zinc Alloy
Springbolt Length	: 1-1/8" (29mm)
Cylinder	: 1109E Brass 5-pin with anti-pick mushroom drivers
Case Finishes	: Sprayed Brass only
Cylinder Finish	: Brass
2 Keys	RB8
Door Thickness	: 1-3/8" to 2-1/4" (35mm-57mm)



# Heavy-Duty Deadbolt 112-1/4





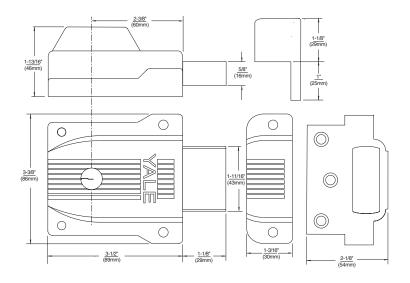
# **OPERATION**

**Outside:** Furnished standard with 5-pin rim cylinder 1109E.

**Inside:** Turning the key throws or retracts the deadbolt. Also available with flat strike, model no. 112-1/4F (for outswinging doors).

Model Numbers			
112-1/4	Boxed		
112-1/4F	Flat Strike, Boxed		

# DIMENSIONS AND DETAILS



#### TECHNICAL INFORMATION

Description	112-1/4
Backset	2-3/8" (60mm)
Material	Zinc alloy
Deadbolt Length	: 1-1/8" (29mm)
Cylinder (Outside)	: 1109E Brass 5-pin with anti-pick mushroom drivers
Cylinder (Inside)	Fixed 3-pin Brass cylinder. No alternatives.
Case Finishes	Sprayed Brass only
Cylinder Finish	: Brass
2 Keys	: RB8
Door Thickness	: 1-3/8" to 2-1/4" (35mm-57mm)



# Jimmy-Proof Deadlock 197





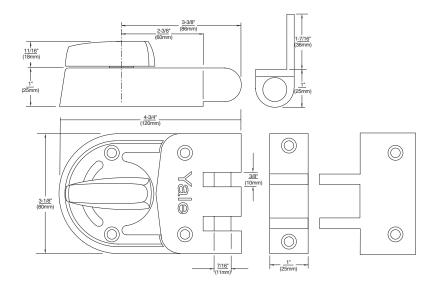
## **OPERATION**

**Outside:** Furnished standard with 5-pin rim cylinder 1109E.

**Inside:** 90° turn of the thumbturn locks or unlocks deadbolt. Also available with flat strike, model no. 197F (for outswinging doors).

Model Numbers				
197	Boxed			
V197	Visual Pack			
197F	Flat Strike, Boxed			

## DIMENSIONS AND DETAILS



## TECHNICAL INFORMATION

Description	197
Backset	: 2-3/8" (60mm)
Material	Zinc Alloy
Deadbolt Length	: N/A
Reversible Latchbolt	: N/A
Cylinder	: 1109E - Brass 5-pin with anti-pick mushroom drivers
Case Finishes	Sprayed Brass only
Cylinder Finish	: Brass
2 Keys	:RB8
Door Thickness	: 1-3/8" to 2-1/4" (35mm-57mm)



# Jimmy-Proof Deadlock 197-1/4





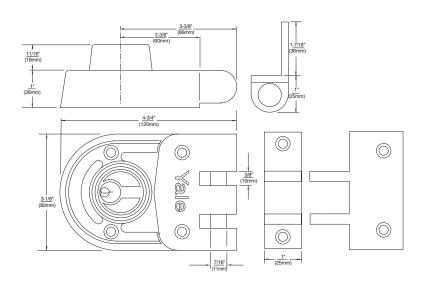
## **OPERATION**

**Outside:** Furnished standard with 5-pin rim cylinder 1109E.

**Inside:** Key locks or unlocks deadbolt. Also available with flat strike, model no. 197-1/4F (for outswinging doors).

Model Numbers			
197-1/4	Boxed		
V197-1/4	Visual Pack		
197-1/4F	Flat Strike, Boxed		

## DIMENSIONS AND DETAILS



## TECHNICAL INFORMATION

Description	197-1/4
Backset	: 2-3/8" (60mm)
Material	Zinc Alloy
Deadbolt Length	: N/A
Reversible Latchbolt	: N/A
Cylinder (Outside)	: 1109E Brass 5-pin with anti-pick mushroom drivers
Cylinder (Inside)	Fixed 3-pin Brass cylinder. No alternatives.
Case Finishes	Sprayed Bronze only
Cylinder Finish	: Brass
2 Keys	: RB8
Door Thickness	: 1-3/8" to 2-1/4" (35mm-57mm)



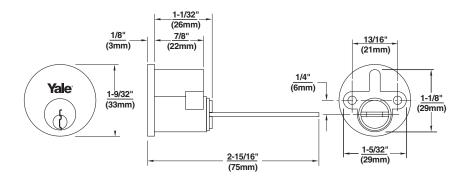
# Auxiliary Rim Lock Components

#### **CYLINDERS**

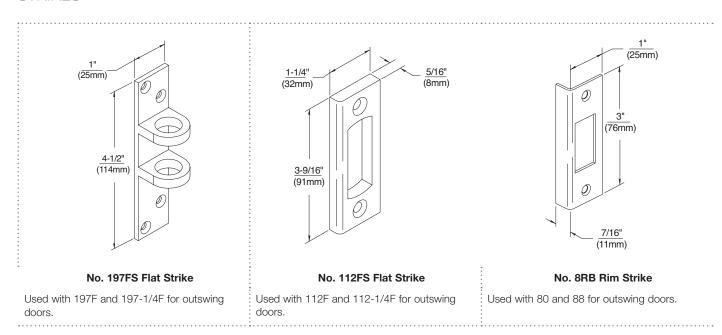
Yale® auxiliary rim locks 80, 88, 112, 112-1/4, 197, and 197-1/4 are shipped standard with an 1109E brass, 5-pin, E1R (PARA) section rim cylinder. The 1109E is not available as a replacement cylinder.

Note: 1109E depths and spacings are not compatible with other cylinders available from Yale Locks & Hardware.

For alternative rim cylinders, refer to Yale® KeyMark® and/or Yale Cylinder and Keys catalog sections.



#### **STRIKES**



# Yale

# Cabinet Locks

#### 511S



Note: 3/4" available 4-pin only. 1" available 5-pin only.

**Application:** Pin tumbler lock for 3/4"(19mm), 1" (25mm), 1-1/8" (29mm) or 1-3/8" (35mm) wood or metal wardrobe doors.

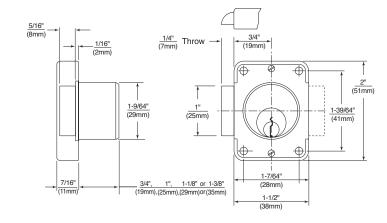
**Operation:** Key retracts latchbolt.

Material: All brass.

**Finishes:** Nose and scalp 605 standard; 606, 625 and 626 to order.

**Keying:** 4-, 5-, or 6-pin tumblers, two keys. Can be Master Keyed and Grand Master Keyed.

**Handed:** Specify RH or LH. Right hand shown.



#### C970

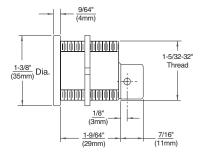


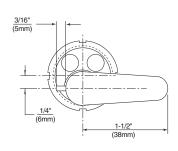
**Operation:** Key rotates plug 360°. Key removable in vertical position only. Cam stop pin packed with each cylinder for restricted cam rotation when desired.

**Finishes:** Available in all finishes as per page 4.

Material: Brass cylinder and cam.

**Keys:** 5- or 6-pin.

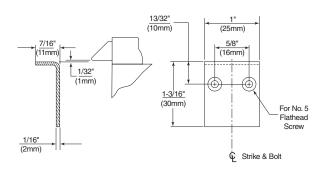




#### ACCESSORIES

#### 511S Angle Strike

May be specified with surface type Spring Bolt Lock 511S.





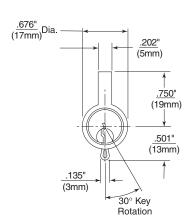
# Special Purpose Lock C1810

#### C1810 Letter Box Lock

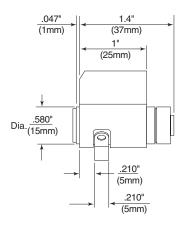


**Finishes:** 606 and 626.

**Keying:** Standard 5- or 6-pin, all cylinders drilled for 6-pin. Can be keyed into 7-pin system, first six pins active, or with special long cylinder with 7 active pins



**Available:** KD standard. KA or MK (for special purposes) by order. Cannot be Construction Master Keyed. Two keys. **Cam:** Part No. 30-0501-2001-999 **Screws:** Part No. 81-0021-1102-999





# C900 Series Electrical Switch Cylinders



**Operation:** Key rotates plug 360°. Key removable in one, two, or three

positions.

Material: Brass and bronze. Brass

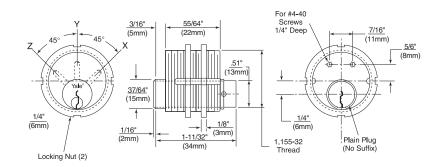
attaching nuts.

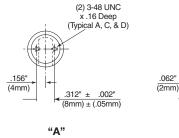
**Finishes:** 606, 626.

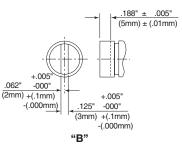
Keying: 5-pin tumblers; two

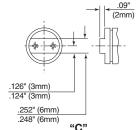
No. 11 keys. **Cylinder Nut:** 

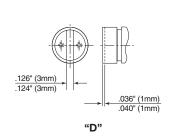
Part No. 60-7000-2421-000











#### ONE-POSITION KEY REMOVABLE

Model No.	Key Rem. Pos.	Plug Config.	Old Model No.	Model No.	Key Rem. Pos.	Plug Config.	Old Model No.
C910	Υ	Plain	C950	C911	Ζ	Plain	C951
C910A	Υ	Α	C950A	C911A	Z	Α	C951B
C910B	Υ	В	C950B	C911B	Z	В	C951D
C910C	Υ	С	C954A	C911C	Z	С	
C910D	Υ	D	C950A	C911D	Z	D	

#### TWO-POSITION KEY REMOVABLE

Model No.	Key Rem. Pos.	Plug Config.	Old Model No.	Model No.	Key Rem. Pos.	Plug Config.	Old Model No.
C920	X-Y	: Plain	C960	C921C	Y-Z	C	C953A
C920A	X-Y	A	C960A	C921D	Y-Z	D	
C920B	X-Y	В	C960B	C922	X-Z	Plain	C972
C920C	X-Y	С	C952A	C922A	X-Z	A	
C920D	X-Y	D		C922B	X-Z	В	
C921	Y-Z	Plain		C922C	X-Z	С	
C921A	Y-Z	Α	C951A	C922D	X-Z	D	
C921B	Y-Z	В	C951C				

#### THREE-POSITION KEY REMOVABLE

Model No.	Key Rem. Pos.	Plug Config.	Old Model No.
C930	X-Y-Z	Plain	C971
C930A	X-Y-Z	Α	C971A
C930B	X-Y-Z	В	C971B
C930C	X-Y-Z	С	
C930D	X-Y-Z	D	

#### WHEN ORDERING

Specify keyway and bitting No. (C910 and C911 models can be master keyed). Specify finish. (Standard finishes 606 and 626.) If mounting nuts are not required, specify "w/o nuts."

# Yale

# YSSL10 Auxiliary Latch



Security SideLite offered through CECO and CURRIES

The YSSL10 is a spring loaded latchbolt which is operated by a thumbturn on the inside of the door. The outside does not offer operation. This latch is only recommended for areas with alternate exits.

The YSSL10, when combined with ASSA ABLOY Group brands CECO and CURRIES' Security SideLite doors, offers an effective solution for privacy or lockdown situations.

#### **APPLICATIONS**

- Security SideLite doors offered by CECO and CURRIES
- Dutch doors
- Communicating doors
- Shallow closets

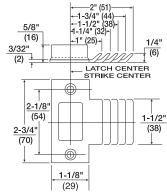
#### TECHNICAL INFORMATION

Description	YSSL10	
ADA	ADA compliant thumbturn. &	
Fire Listings	UL - cUL fire rated up to 3 hours.	
Backset	2-3/4" (70mm) only.	
Latchbolt	1/2" (13mm) brass throw.	
Door Thickness	1-3/4" (44mm) only.	
Front	2-1/4" x 1" (57mm x 25mm) flat front.	
Handing	Functions are non-handed and easily field reversible.	
Finishes	605, 606, 612, 625, 626, BSP	
Strike	1-1/4" (32mm) curved lip standard (model number 371).	
Warranty	1 year mechanical	

#### STRIKE

#### Model No. 371 T-Strike

1-1/4" curved lip supplied standard. 1", 1-1/2", 1-3/4", and 2" curved lip lengths available by special order. Wrought strike box supplied.





# Notes

# Contact Us

# The world's favorite lock



#### U.S.A.

Yale Locks & Hardware

Address: 225 Episcopal Road Berlin, CT 06037-4004 Tel: 1-800-438-1951 Fax: 1-800-338-0965 yalelocks.com Canada: ASSA ABLOY Door Security Solutions Canada

Address: 160 Four Valley Drive Vaughan, Ontario L4K 4T9 Tel: 1-800-461-3007 Fax: 1-800-461-8989 assaabloydss.ca International: ASSA ABLOY Americas International

Tel: 1-905-821-7775 Fax: 1-905-821-1429 assaabloyai.com

Yale Commercial is a business associated with ASSA ABLOY Access and Egress Hardware Group, Inc., an ASSA ABLOY Group company. Copyright © 2002-2019, ASSA ABLOY Access and Egress Hardware Group, Inc. All rights reserved. Reproduction in whole or in part without the express written permission of ASSA ABLOY Access and Egress Hardware Group, Inc. is prohibited. Patent pending and/or patent www.assaabloydss.com/patents.

YALE, with its unique global reach and range of products, is the world's favorite lock.

ASSA ABLOY is the global leader in door opening solutions, dedicated to satisfying end-user needs for security, safety and convenience.

42117-10/19